
Engine WeiChai WP6G175E201 **Gross Power** 129 kW (175 hp) @ 2,000 rpm 108 kW (147 hp) @ 2,000 rpm **Net Power** 12,700 kg **Operating Weight** 2.3 m³ **Standard Bucket Size Standard Breakout Force** 124 kN **Standard Dump Clearance** 2,880 mm

842H WHEEL LOADER





842H SPECIFICATIONS >>>

ENGINE	
Emission Regulation	Tire 2 / Stage II
Make	WeiChai
Model	WP6G175E201
Gross Power	129 kW (175 hp) @ 2,000 rpm
Net Power	108 kW (147 hp) @ 2,000 rpm
Peak Torque	810N.m@1400rpm
Displacement	6.75L
Number of Cylinder	6
Aspiration	Turbocharged & Air-to-air intercooled

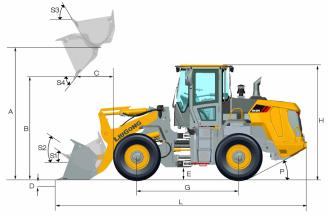
TRANSMISSION	
Transmission Type	Countershaft, power shift
Torque Converter	Single stage, three elements
Maximum Travel Speed, fwd	40 km/h
Maximum Travel Speed, rev	24. 8 km/h
Number of Speed, fwd	4
Number of Speed, Rev	3
Number of Speed, fwd	4

AXLES		
Differential Front Type	Conventional	
Differential Rear Type	Conventional	
Axle Oscillation	±10.5°	

STEERING		
Steering Configuration	Articulated	
Steering Relief Pressure	17.2 MPa	

BRAKES	
Service Brake Type	Caliper discs brake
Service Brake Actuation	Air over hydraulic
Parking Brake Type	Flexible shaft control
Parking Brake Actuation	Mechanical

HYDRAULIC SYSTEM	
Main Pump Type	Gear
Main Relief Pressure	19 MPa
Raise	5.4 s
Dump Time	1.0 s
Float Down Time	3.0 s
Fastest Total Cycle Time	9.4 s



LOADER ARM PERFORMANCE	
Tipping Load - Straight	10,000 kg
Tipping Load - Full Turn	8,200 kg
Bucket Breakout Force	124 kN
A Maximum Hinge Pin Height	3,804 mm
B Dump Clearance at Full Height Discharge	2,880 mm
C Dump Reach at Full Height Discharge	1,108 mm
D Maximum Digging Depth, Bucket Level	46 mm
S ₁ Rollback at Ground Level	42°
S ₂ Bucket Rollback at Carry	48°
S ₃ Bucket Rollback at Maximum Height	61°
S ₄ Maximum Dump Angle at Full Height	45°

Reference Bucket	1.8-4.0 m ³
DIMENSIONS	
E Ground Clearance	384 mm
G Wheelbase	3,000 mm
H Cab Height	3,300 mm
J Wheel Tread	1,950 mm
K Width Over Tires	2,480 mm
L Length with Bucket Down	7,572 mm

BUCKET PERFORMANCE

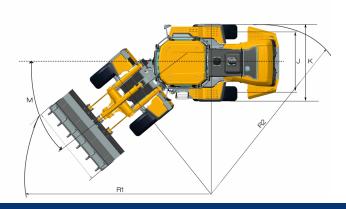
Operating Weight

Axles, Each

E dicard cloarance	00 1 111111
G Wheelbase	3,000 mm
H Cab Height	3,300 mm
J Wheel Tread	1,950 mm
K Width Over Tires	2,480 mm
L Length with Bucket Down	7,572 mm
M Turn Angle, Either Side	40°
P Rear Angle of Departure	28°
R ₁ Turning Radius, Bucket Carry	5,951mm
R ₂ Turning Radius, Outside of Tire	5,393 mm

IIILEO	
Tire Size	20.5 - 25
OPERATING WEIGHTS	

SERVICE CAPACITY	
Fuel Tank	190 L
Engine Oil	18 L
Cooling System	40 L
Hydraulic System	115 L
Transmission and Torque Converter	35 L



12,700 kg

22 L